





Maxim Yachts combines performance and elegance with innovation and comfort. The NEO 43 Comfort is a masterpiece crafted by artisans for those who seek luxury and exceptional quality. It stands out for its spacious aft area and foldable wings. Each NEO is custom-built for the owner, offering a unique onboard experience with innovative design and unparalleled comfort.





Elegant and spacious hull with innovative technology, wide daytime areas, and comfortable cabins for nighttime.

TECHNICAL INFORMATION:

13.07 M 42.88 FT OVERALL LENGTH

880 HP 880 HP MAXIMUM POWER

3.70 M 12.13 FT

0.84 M 2.75 FT

625 L x2 165.1 GAL x2 FUEL CAPACITY

300 L 79.25 GAL FRESH WATER TANK

72 L 19.02 GAL BLACK WATER TANK

B/C - 12/16
DESIGN CATEGORY





BOW OPTIONS

WALK-AROUND

The bow area is designed to offer maximum comfort and versatility. It includes an elegant forward-facing sofa, perfect for enjoying the views. It also features a spacious U-shaped sofa, ideal for relaxing and socializing in a group. Both options provide cozy spaces to enjoy sailing and anchoring.

SUNPAD

The bow sun deck offers a large area for sunbathing; this space combines comfort and functionality. It's the perfect place to relax and enjoy the sun.

HARDTOP

The hardtop, made of carbon fiber, stands out for its modern and dynamic design, providing greater comfort and protection during voyages.





PILOTING AREA

The piloting area features an Alcantara leather steering wheel and a carbon fiber dashboard with 11 analog indicators and 2 screens. It includes four pilot seats, with the second seat aligned with the steering wheel, offering the best visibility and comfort during navigation."





KITCHEN

The kitchen is strategically located in the central area of the boat, offering a spacious and functional area. Equipped with a ceramic cooktop and a sink, this space makes meal preparation on board easy. Additionally, the kitchen includes 2 large refrigerators, with the option to install up to 5 refrigerators and an ice maker.

Behind the kitchen, there is a versatile area with a double table and side seats, ideal for enjoying group meals.







GYROSCOPE

The gyroscope provides a more stable and comfortable navigation experience by reducing the boat's roll and pitch. It enhances onboard comfort, increases safety, and minimizes the risk of seasickness, even in rough seas.






FOLDABLE WINGS

The foldable wings are designed to optimize space on board. When deployed, each wing extends the beam of the boat by more than 0.5 meters, providing additional space for activities and increasing comfort. This innovative design allows for a larger and more versatile area.






The bow cabin is a haven of calm and comfort. With a layout that invites relaxation, this cozy space is designed to provide a serene atmosphere after a day of sailing. The ability to convert this bedroom into a lounge area adds extra versatility, allowing you to enjoy moments of tranquility on board.

INSIDE NEO 43




configured as a double bed or transformed into a seating area, adapting to experience that combines comfort and style in every detail. the needs of each journey.


The aft cabin is the definition of versatility and elegance. This space can be With high-quality finishes and a functional design, it ensures an onboard



The bathroom is a carefully designed space that offers comfort and luxury during any journey. Equipped with a full bathroom, it ensures that sailors can enjoy all the necessary amenities on board. High-quality materials and modern design not only provide functionality but also add a touch of sophistication to every detail.







PROPULSION:

2x Volvo Penta Diesel D6 380 DPI

2x Volvo Penta Diesel D6 440 DPI

PAINT:

Nardo Matte Grey hull and deck

Hardtop, bar unit, and console in matte satin black

Optional - Daytona Matte Metallic Grey

DECK:

Linetex upholstery in Chalk color

Bow dinette with storage spaces

Fiberglass and carbon hardtop

Carbon fiber helm console

3 Pilot seats

Additional seat in the pilot area

Outdoor bar unit with sink and cabinets

Stainless steel refrigerator/freezer 65L Isotherm

2nd Stainless steel refrigerator/freezer 65L Isotherm

2 foldable solid teak central tables

3 central double seats

Stern sunbed

Electrically operated stern garage

Extended stern platform

Retractable stainless steel bathing ladder

Concealed aluminum shower

Natural teak deck and trim

10 retractable cleats

Stern Bimini with extendable carbon poles and microperforated fabric

ELECTRONICS:

Stainless steel 20 kg AnchorLift XR20 anchor

50 meters of calibrated stainless steel chain

Electric windlass with console screen and remote control

Bow thruster

CZone control system

USB ports

Raymarine 16" display and 11 analog indicators + Cartography

Depth sounder module

VHF Ray 90 with antenna

AIS 700 Raymarine

GPS antenna

Man overboard safety system

Inverter/Charger 12V / 3500W - 230V Mastervolt

LED exterior and interior lighting

Electronic and manual battery disconnect

Main electrical panel in cabin

2 x 90Ah AGM batteries for engines

1 x 140Ah AGM battery for bow thruster

1 x 400Ah Li-lon battery for services and systems

SOUND SYSTEM:

JL music system with 8 speakers, 2 amplifiers, and subwoofer

INTERIOR CABIN:

Tanner y swan interior cabin lining

Lifetex interior upholster y in Chalk color

Natural teak cabin floor

Double bed in the bow

Articulated LED reading lights and USB outlets in bow/aft cabin

Bow side windows

Central hatch

Aft cabin -U-shaped sofa convertible to a double bed

Aft cabin side windows

Separate toilet with counter top, sink, and backlit mirror

Electric toilet

Rain ef fect shower

Toilet ventilation hatch

Teak floors

