





Maxim Yachts combines performance and elegance. The NEO 43 Race is a masterpiece designed by artisans for those who seek speed and precision at sea. Its aerodynamic design and high-performance engines ensure an exciting sailing experience. Each NEO is custom-built, offering a yacht that stands out for both its speed and sophistication.





Agile and fast hull, with advanced technology, spacious areas for daytime use, and well-equipped cabins.

TECHNICAL INFORMATION:

12.73M 41.76 FT OVERALL LENGTH

900HP 900 HP MAXIMUM POWER

3.70M 12.13 FT BEAM

0.84M 2.75 FT

625L x2 **165.1 GAL** x2 FUEL CAPACITY

300L 79.25 GAL FRESH WATER TANK

72L 19.02 GAL BLACK WATER TANK

B/C - 12/16 DESGIN CATEGORY





BOW OPTIONS

WALK-AROUND

The bow area is designed to offer maximum comfort and versatility. It includes an elegant sofa facing forward, perfect for enjoying the views while sailing. It also features a spacious U-shaped sofa, ideal for relaxing and socializing in groups. Both options provide cozy spaces to enjoy sailing and anchoring.

SUNPAD

The bow sunpad offers a spacious area for sunbathing. This space combines comfort and functionality. It is the perfect place to relax and enjoy the sun.



HARDTOP

The hardtop, made of carbon fiber, is designed to optimize performance and aerodynamics. Its low-profile and streamlined design reduces wind resistance, improving speed and efficiency. This design also provides effective protection against the sun without compromising the boat's sporty profile. The combination of advanced technology and modern aesthetics ensures a fast and comfortable sailing experience.



HELM STATION

The helm area features a suede steering wheel and a carbon fiber dashboard with 11 analog gauges and 2 screens. It includes four helm seats, with the second seat aligned with the steering wheel to provide the best visibility and comfort while sailing.





KITCHEN

The kitchen is strategically located in the central area of the boat, offering a spacious and functional space. Equipped with a ceramic cooktop and a sink, this space makes meal preparation on board easy. Additionally, the kitchen includes 2 large refrigerators, with the option to install up to 5 refrigerators and an ice machine.

Behind the kitchen, you'll find a versatile area with a double table and side seats, ideal for group meals.








OUTBOARD PERFORMANCE ENGINES


With two high-performance engines, the handling is exceptional. The NEO 43 Race offers maximum performance on every journey, providing impressive acceleration and top speed without sacrificing reliability. These engines guarantee a dynamic and efficient sailing experience, perfect for those seeking thrills at sea.



GYROSCOPE

The gyroscope provides more stable and comfortable navigation by reducing the boat's rolling and pitching. It enhances onboard comfort, increases safety, and minimizes the risk of seasickness, even in rough seas.






The forward cabin is a haven of calm and comfort. With a layout that invites rest, this cozy space is designed to provide a relaxing environment after a day of sailing. The option to convert this bedroom into a relaxation area adds extra versatility, allowing you to enjoy moments of tranquility on board.

INSIDE NEO 43



In the aft of the Neo 43 Race, the bedroom stands out for its functionality and sophistication. This versatile area can be adapted to offer a comfortable double bed or a seating area, depending on the needs of the journey.

With an elegant design and high-quality finishes, this space ensures an onboard experience that combines luxury and comfort in perfect harmony.



The bathroom is a carefully designed space that offers comfort and luxury during any voyage. Equipped with a full bathroom, it ensures that sailors can enjoy all the necessary amenities onboard. The high-quality materials and modern design not only provide functionality but also add a touch of sophistication to every







PROPULSION:

2 x 450 V8 Yamaha

2 x 400 V10 Mercury Verado

PAINT:

Matte Nardo Gray hull and deck

Matte satin black hardtop, bar unit, and console

Optional: Matte Daytona metallic gray

DECK:

Linetex upholstery in Chalk color

Forward dining area with storage spaces

Fiberglass and carbon fiber hardtop

Carbon fiber helm console

3 helm seats

Additional seat in the helm area

Exterior bar unit with sink and cabinets

65L stainless steel Isotherm refrigerator/freezer

Second 65L stainless steel Isotherm refrigerator/freezer

Central insulated seat

2 foldable solid teak central tables

3 central double seats

Aft sunpad

Aft garage with electric operation

Extended swim platform

Retractable stainless steel swim ladder

Concealed aluminum shower

Natural teak decking and trim

10 retractable cleats

ELECTRONICS:

AnchorLift XR20 20 kg stainless steel anchor

50 meters of calibrated stainless steel chain

Electric windlass with console display and remote control

Bow thruster

Cyzone control system

USB ports

Raymarine 16" screen and 11 analog gauges + cartography

Depth sounder module

VHF Ray 90 with antenna

Raymarine AIS 700

GPS antenna

Man-overboard safety system

Mastervolt 12V / 3500W - 230V inverter/charger

LED exterior and interior lighting

Electronic and manual battery disconnect switch

Main electrical panel in the cabin

2 AGM 90Ah batteries for engines

1 AGM 140Ah battery for the bow thruster

1 400Ah Li-lon battery for services and systems

SOUND SYSTEM:

JL audio system with 8 speakers, 2 amplifiers, and subwoofer

INTERIOR CABIN:

Tanner and Swan cabin interior lining

Lifetex interior upholstery in Chalk color

Natural teak cabin floor

Double bed in the bow

Adjustable LED reading lights and USB outlets in the bow/stern cabin

Side windows in the bow

Central hatch

Stern cabin with U-shaped sofa convertible into a double bed

Side windows in the stern cabin

Independent bathroom with countertop, sink, and backlit mirror

Electric toilet

Rainfall shower

Ventilation hatch in the bathroom

Natural teak floors



